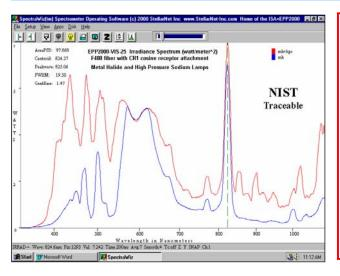
www.StellarNet-Inc.com

Analytical Instrumentation

Surf the New Wave in Portable Fiber Optic Spectrometry



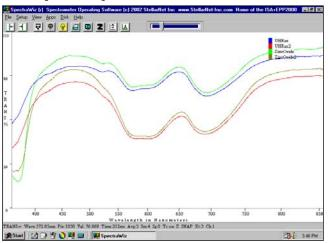
SpectraWiz® Software Features:

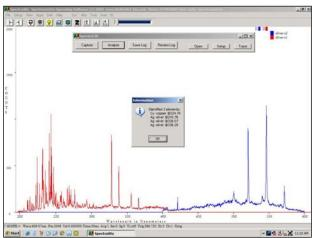
- ✓ Real-time Spectral Graphing and Instrument control with Data Save and Multi-File Plot
- ✓ Measure Spectral Absorbance, Transmittance, reflectance, Irradiance, Fluorescence & Emissions
- ✓ SpectroRadiometer App Measures Absolute Intensity Watts, Lux, and Color Temp & xy Chromaticity
- ✓ SpectroColorimeter App Measures CIELAB Color L* a* b* and Delta E* Color Differences in Real-time
- ✓ ChemWiz® Measures Concentrations via Methods

The SpectraWiz® operating software for Win9x/NT/00/XP is included free with each StellarNet miniature fiber optic spectrometer system. SpectraWiz has powerful applications and tools to interpret and measure your spectral data for real-time spectroscopy.

The **SpectroRadiometer** application measures irradiant intensity in watts per meter², and moles per second (a photon dose rate) with integral PAR value (Photo-synthetic Active Radiation). Illuminance can also be measured in photometric units of lumen per meter² per nm with an integrated value displayed for total LUX. Also ft. candles, radiant, & luminous flux.

Transmittance and **reflectance** can be used to characterize fluids, gasses, and optical materials. Light reflectance from solids and transmittance in fluids is also used to provide colorimetric information. The **SpectroColorimeter** app converts the spectral data to **CIELAB color** values **L* a* b*** for both solid and liquid samples. Color differences between a





sample and a pre-saved color standard are easily measured using the CIELAB **Delta E*** value indicator.

With multi-channel displays and toolbar functions, **emission** measurements of peak, centroid, and FWHM wavelengths can be easily made for plasma, laser, and light emitting diodes. Measure area of **fluorescence** emitted by chemical reagents, UV/laser induced spectroscopy, and fiber optic chemical sensors. The **ChemWiz** app measures sample concentrations using **absorbance** according to Beer's law for a specific path length. User configurable methods specify instrument setup and calibration parameters.



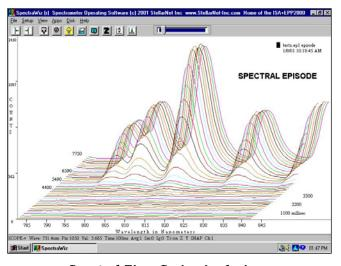
14390 Carlson Circle, Tampa, Florida, 33626 USA Voice: +1-813-855-8687 Fax: +1-813-855-2279

www.StellarNet-Inc.com

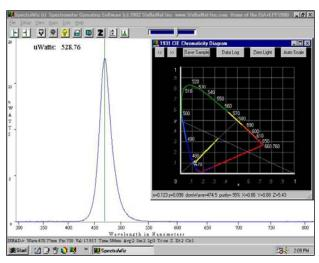
Analytical Instrumentation

Surf the New Wave in Portable Fiber Optic Spectrometry

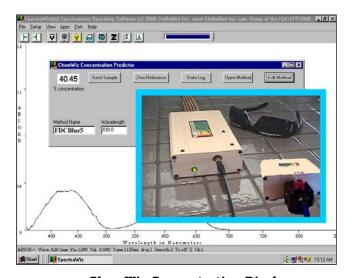
The SpectraWiz® operating software for Win9x/NT/00/XP is included **Free** with each StellarNet miniature fiber optic spectrometer system. SpectraWiz has **powerful applications and tools** to interpret and measure your spectral data and perform real-time spectroscopy.



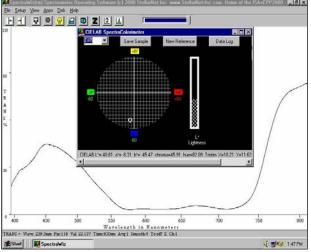
Spectral Time Series Analysis Via Episodic Capture



SpectroRadiometry & LED xy Chromaticity & Correlated Color Temperature (CCT)



ChemWiz Concentration Display Via Integrated PLS Calibration



CIELAB SpectroColorimetry L* a* b* plus Delta E*

Spectroscopy measurement applications are **integrated into a single program** to measure absorbance AU, %T, Concentrations, Reflectance, Colors, Fluorescence, Emissions, Absolute Intensities (watts, lumens, lux, moles), **LED** & Light xy Chromaticity, **CCT**, **UVabc emission monitor** (not shown). Optical Trigger, Graphing, Time series, and **Multi-Channel features**. SpectraWiz software also includes customizable programs for operation with **LabView**, **Excel** + **VBA** (Visual Basic Automation), **Delphi** Pascal, and Visual **C**.



14390 Carlson Circle, Tampa, Florida, 33626 USA Voice: +1-813-855-8687 Fax: +1-813-855-2279